

U.S.G.A. RULES GOVERN ALL PLAY

Except Where Modified by Local Rules.

Sand paths are considered part of the golf course, no relief.


Immovable Obstructions:

These include rain shelters and halfway house.

All distance markers including sprinkler heads are measured to the center of the green.

Flag Color indicates location.

-  - front
-  - center
-  - back

Rest areas  are located at the halfway house and the shelters near the 5th and 15th tees. AED units located at each restroom and halfway house.

DRIVING RANGE

CLUBHOUSE




VILLAGE OF PINEHURST, NORTH CAROLINA


Reservations 800-487-4653 • Main Golf Shop 910-235-8141

www.pinehurst.com

©2016 Pinehurst. All Rights Reserved.



PINEHURST No.1

HOLE	1	2	3	4	5	6	7	8	9	OUT	10	11	12	13	14	15	16	17	18	IN	TOT	Please Play Ready Golf	
BLUE	391	401	353	466	173	375	167	366	148	2840	367	410	222	414	337	352	390	331	426	3249	6089	M 68.4/118	
WHITE	365	391	345	458	143	355	161	338	126	2682	357	394	218	369	324	345	381	318	418	3124	5806	M 67.4/113 W 73.0/126	
GREEN	365	358	345	422	118	355	143	338	126	2570	327	394	157	331	324	324	303	318	418	2896	5466	M 65.5/109 W 70.8/120	
PAR	4	4	4	5	3	4	3	4	3	34	4	4	3	4	4	4	4	4	5	36	70	HCP	NET
HANDICAP	3	1	7	17	11	5	15	13	9		8	2	10	6	12	14	4	16	18				
+/-																							
HANDICAP	4	18	2	8	12	6	14	16	10		3	1	17	11	5	7	9	15	13				
PAR	4	5	4	5	3	4	3	4	3	35	4	4	3	5	4	4	4	4	5	37	72		
RED	319	358	331	422	118	281	143	249	109	2330	327	385	136	369	316	324	303	288	389	2837	5167	M 64.1/107 W 69.1/115	
YELLOW	237	358	250	340	90	215	104	249	106	1949	242	262	136	331	227	235	227	288	300	2248	4197	M 61.0/95 W 63.2/103	

07-16

DATE _____ SCORER _____

ATTEST _____